

## The Truth About Solar Benefits For the Commonwealth

Solar Lobby Day March 29, 2016

#### Who is MassSolar?

MassSolar is a non-profit organization representing Massachusetts solar businesses, solar owners, environmental advocates, community organizations and motivated citizens. We are dedicated to:

- Supporting the continued growth of the Massachusetts solar economy;
- Maximizing solar energy's potential as a solution to climate change;
- Modernizing the electricity grid; and
- Ensuring that everyone has fair and equitable access to affordable solar power.

#### Some of our affiliated organizations and companies:











## **Solar is working for Massachusetts**

Solar is delivering a wide range of economic, environmental and social benefits to Massachusetts communities and ratepayers

- \$1 invested in solar yields \$2.20 to \$2.70 in benefits (Source: Net Metering and Solar Task Force)
- Solar supports almost 15,000 jobs
- **36,000+** solar systems installed
- Solar provides long-term stable, predictable energy costs for Massachusetts businesses, protecting jobs



#### Solar Power in Massachusetts is Stalled

#### Why?

- Solar projects on hold for a year in 175 communities (Note: small solar exempted)
- Solar projects will be on hold in NSTAR territory this month – 250 communities!
- Solar owners incentive program closed since Feb 1<sup>st</sup> for all but smallest projects.
- Residential solar incentives will run out this month at current rate.
- Over \$1 Billion worth of projects on hold

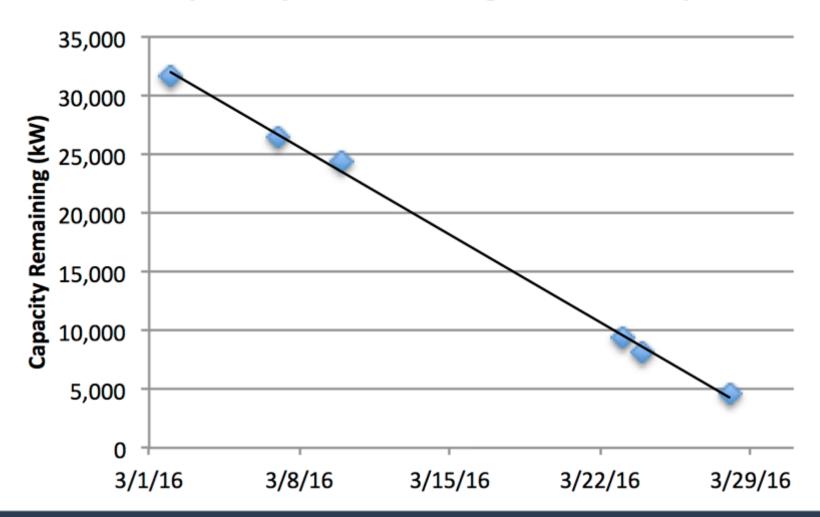


Caps hit in National Grid & Unitil territories

NSTAR is next

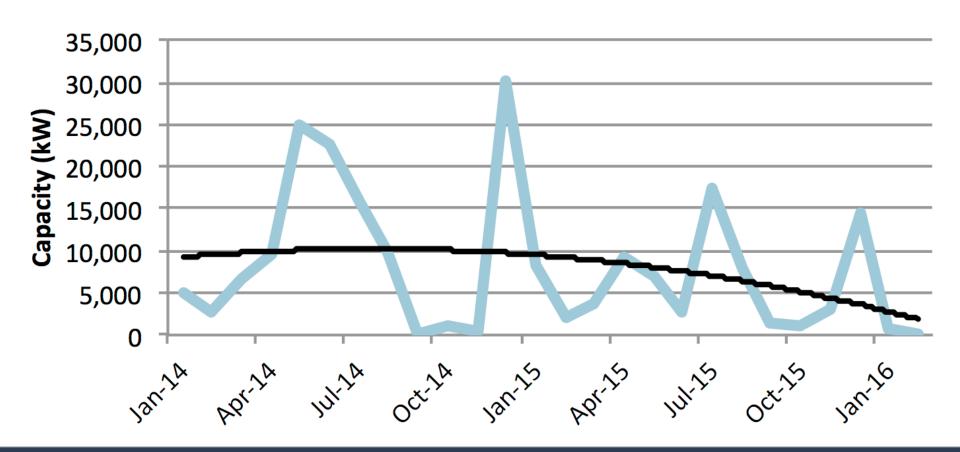


## NSTAR Private Net Meter Eligibility Capacity Remaining Under Cap



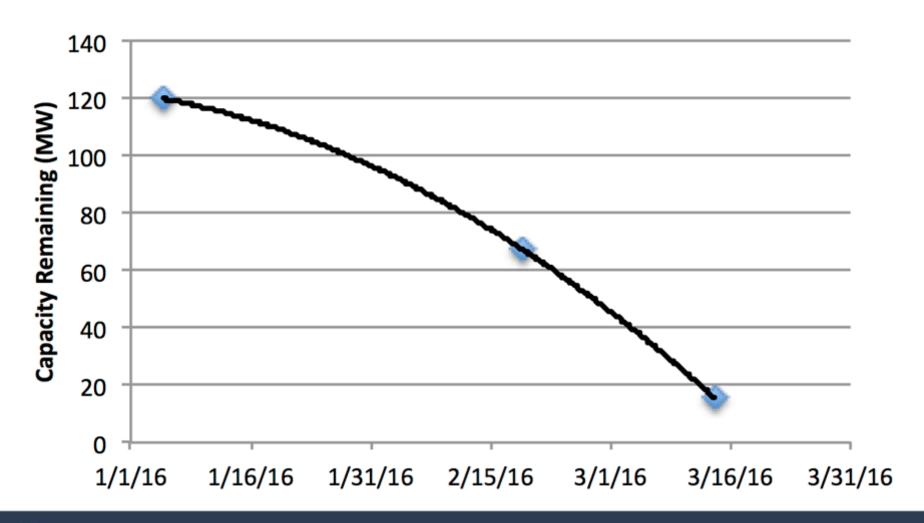


## National Grid Solar Installations larger than 25 kW

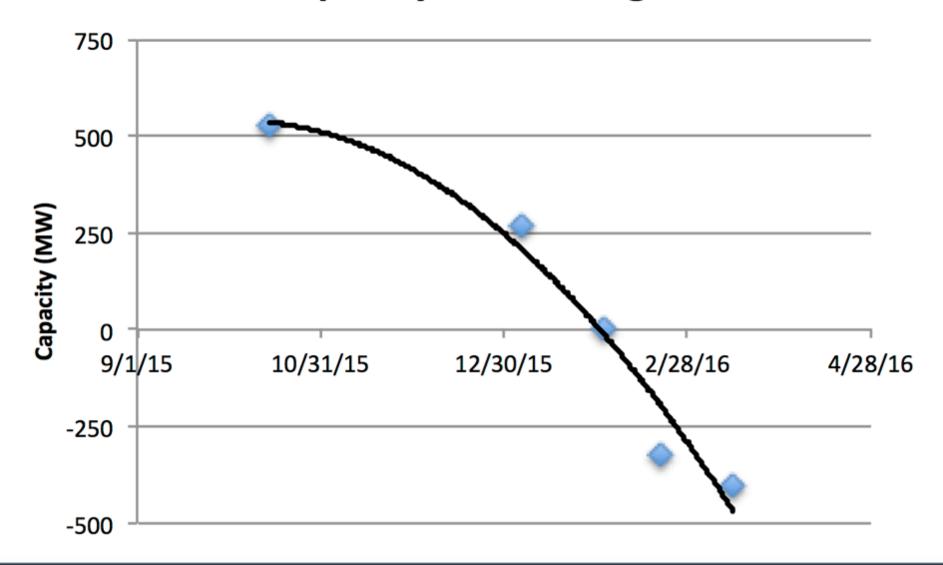




## SREC II Total Capacity Remaining <=25 kW



## SREC II Capacity Remaining >25 kW

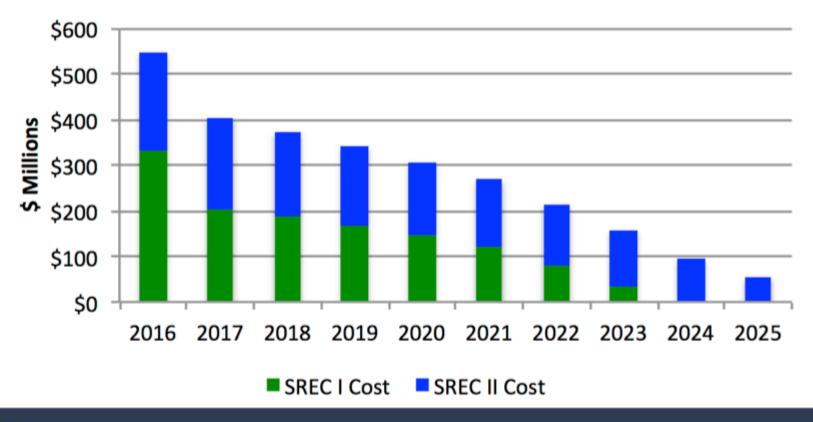




### **Massachusetts Projected SREC Costs**

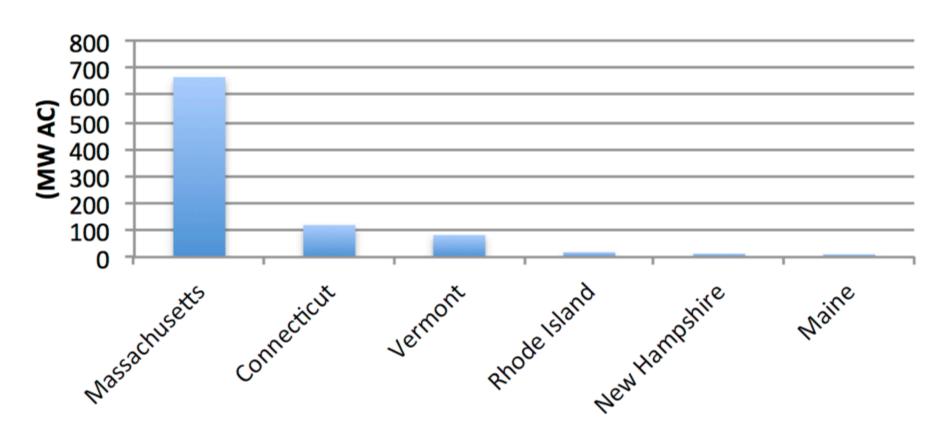
Massachusetts SREC program costs decline to zero over 10 years of production

- Average SREC compensation is 6 cents / kWh over expected life of system
- Less than 6.7 cents / kWh in environmental benefits provided by solar
- SREC II prices 40% lower than SREC I prices

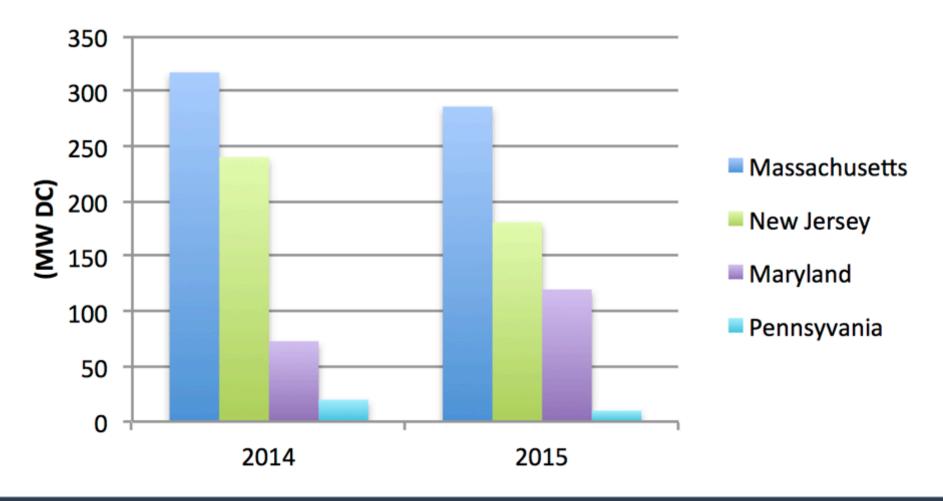




## Cumulative PV Installations thru 2014

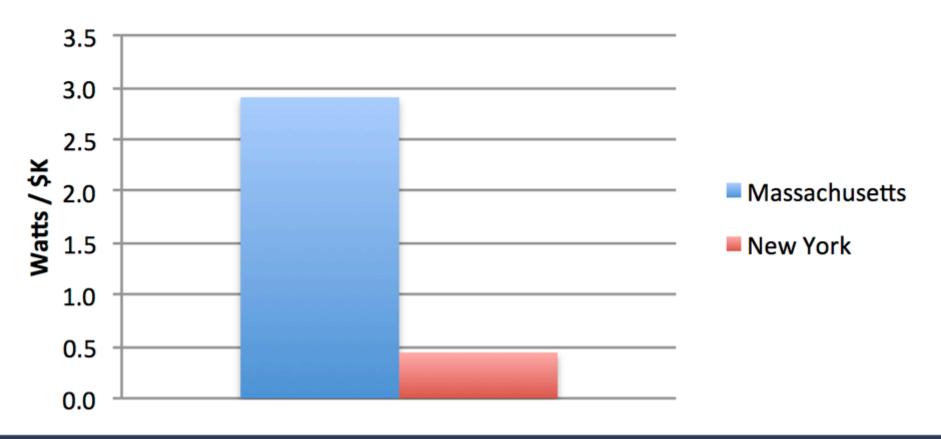


## **Annual PV Installations by State**

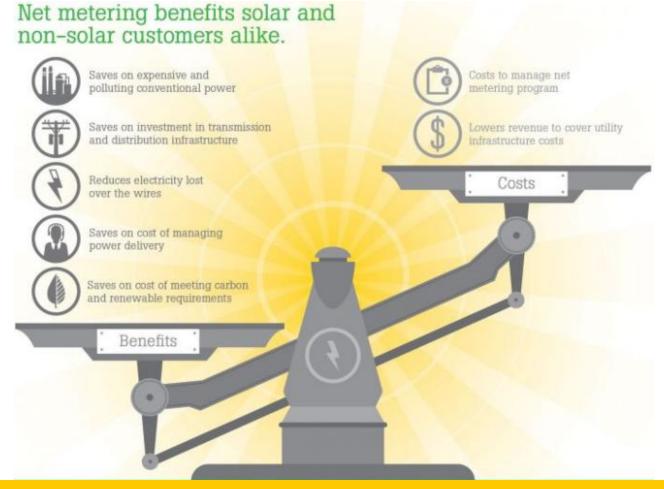




## Solar Installed per GDP (Watts / \$K)



## Solar benefits all ratepayers, not just those with solar



The Commonwealth at-large receives a total of \$10.2 billion in net benefits from solar compared to net costs of \$4.5 billion (Source: NMSTF report, pg 195)



## Solar is working for low income communities



Oscar Romero House, New Bedford 12 units of affordable housing

- Community Action for Better Housing, pays electricity bills to keep costs affordable for low income tenants
- Annual electricity bill \$5,500, jumped
   28% last winter
- Rooftop not suitable for solar
- With off-site solar subscription, saving \$1,200 a year, electricity costs now stable



## Solar is working for cities and towns

## Lexington's 1.1 MW Solar Rooftop Project 5 Schools and Town Library

- \$5.6 million savings over 25 years
- \$800,000 in health benefits
- **1.3 million kWh** insulated from winter energy price spikes
- Provides 15% municipal electricity demand, enough to power 175 homes



## Community shared solar allows everyone solar access

#### 300 kW locally owned community solar in Pioneer Valley



- 8 in 10 residents in Massachusetts cannot put solar on their roof
- Local residents own a share of the system and receive ALL tax credit benefits
- Participants expected to save \$600,000 on electricity bills over 20 years

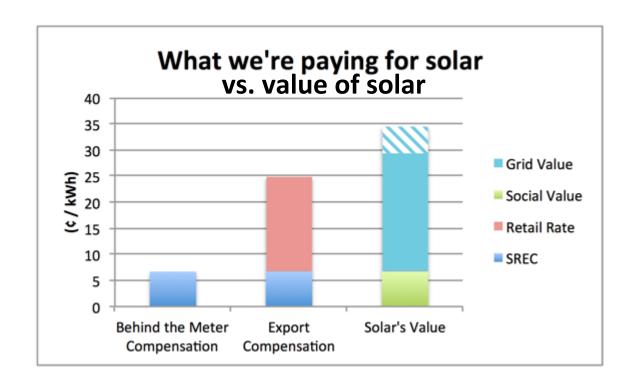


**Northeast** 

## What are we really paying for solar?

Solar owners receive between 6 - 24 ¢ / kWh, depending on system type and utility rate class





SREC II compensation is 6 ¢ / kWh averaged over expected life of system

Onsite consumption receives zero net metering credits

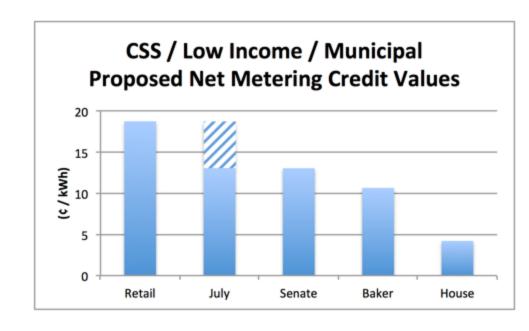
Exported power receives retail net meter credits ~18 ¢ / kWh

Value of solar is 29-34 ¢ / kWh including societal values of 6.7 ¢/kWh

## Fair compensation for net metering is critical


## Proposed legislation arbitrarily cuts net metering credit values 20%-75%

- NO consideration of solar's benefits
- NO consideration of project economic viability
- Proposals reduce solar access for low income, renters and those without sunny rooftops
- Rolls solar policy back to pre-2008, before Global Warming Solutions Act enacted



## Net metering rate cuts kill projects

#### Low income



#### **Oscar Romero House**

Current savings: \$1,200 / yr Gov. bill savings: \$500 / yr\* House bill savings: -\$2,500 / yr

#### Municipal



#### Lexington

Current savings: \$141,500 / yr Gov. bill savings: -\$ 31,000 / yr House bill savings: -\$ 96,000 / yr

#### **Community shared**



#### **Pioneer Valley**

Current savings: \$30,000 / yr Gov. bill savings: \$5,900 / yr House savings: -\$25,680 / yr

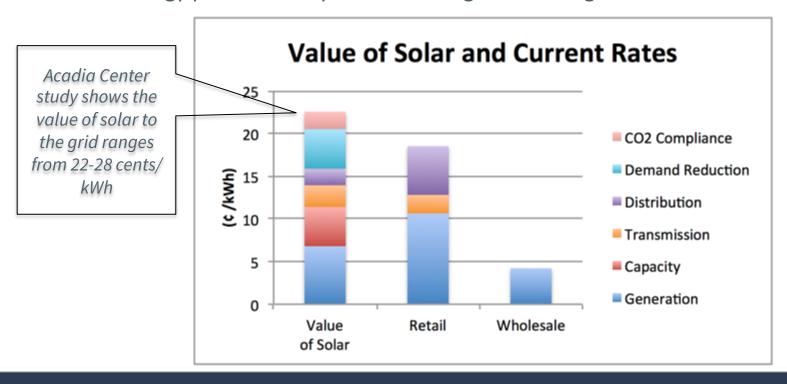
Note: Assumes SREC II incentives, which are no longer available



### 1 kWh Solar Energy is worth more than 1 kWh Fossil Fuel Energy

Studies show solar electricity is worth **MORE THAN** wholesale and retail rates

15,000 local jobs, cleaner air, cleaner water, lower health care costs Reduces need for power plants, transmission lines and pipelines Lowers energy price volatility and reduces greenhouse gas emissions



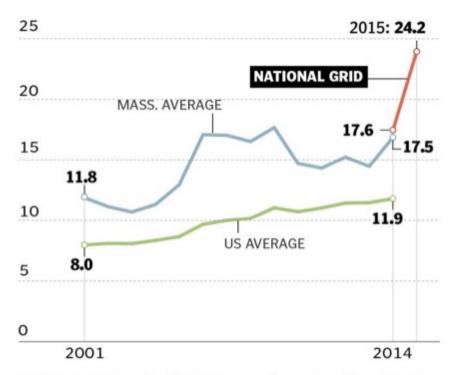


## What are our costs if we stop investing in solar?

#### We could continue with the status quo

- Doubling down on natural gas
- Winter rates went from 17 cents / kWh to 24 cents / kWh
- Winter rate increase that cost ratepayers \$3.5 billion a year for past two years

#### National Grid Electricity Costs ¢ / kWh



SOURCES: National Grid, US Energy Information Administration

LUKE KNOX/GLOBE STAFF



## What will it cost if we stop investing in solar?

#### We could build pipelines

- National Grid has proposed \$8 billion in new pipelines
- Eversource has proposed \$3 billion in new pipelines
- Pipelines the Attorney General says we don't need
- Pipelines that will connect our natural gas to the world market
- Electricity rates will rise when natural gas prices rise to world market



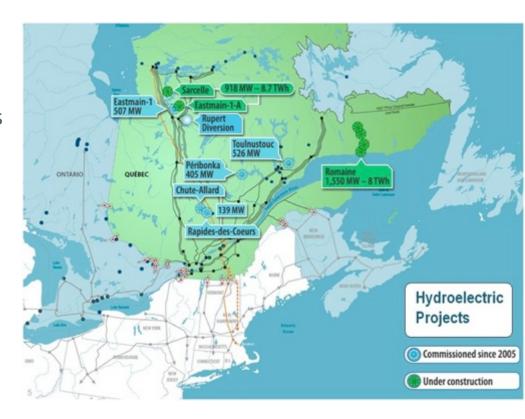




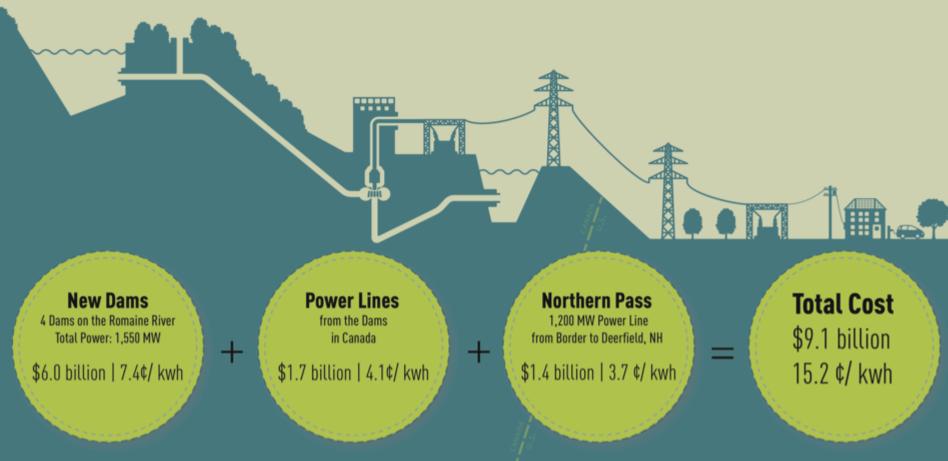
## What happens if we stop investing in solar?

#### We could switch to Hydro Quebec

- Gov. Baker assumes buying hydro results in no greenhouse gas emissions
- But Hydro Quebec's own research contradicts this assumption
- Newly inundated reservoir has equivalent greenhouse gas emissions comparable to natural gas plant for 10 years after flooding
- 70% of natural gas power plant greenhouse gas emissions over 20 years



# New England could pay more than \$800 million above market prices every year for Hydro-Québec/Northern Pass hydropower.





## What will it cost us if we stop investing in solar

## We could spend \$7.6 billion on transmission lines

- \$1.4 billion on Northern Pass
- \$1.2 billion on NE Clean Power
- \$2 billion on Champlain Hudson
- \$1 billion on Maine Green Line
- \$2 billion on Northeast Energy Link
- Last 11 Eversource and National Grid transmission line projects expected to cost \$2.2 billion – final cost \$3.9 billion

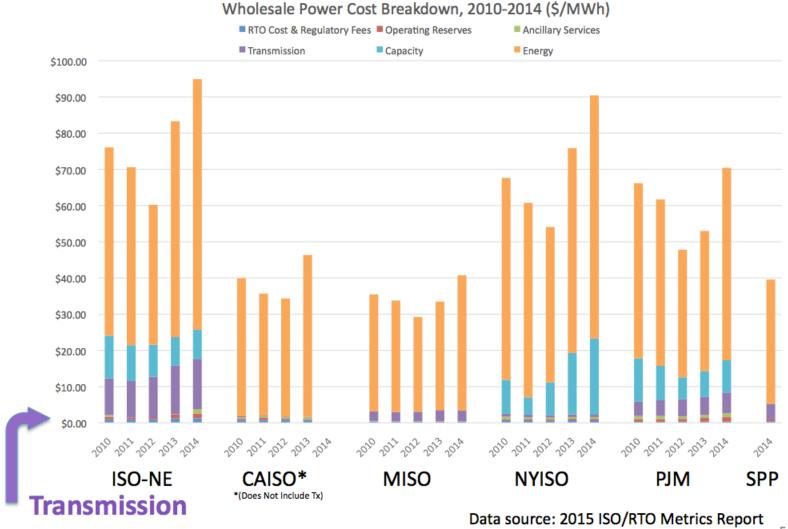






## ISO-NE Transmission Costs Double 2nd highest region

## Transmission costs make up a larger share of electric costs in New England (ISO-NE) than in other major power grids



## **FERC investigating ISO-NE Transmission Costs**

## FERC Order Instituting Section 206 Proceeding

- We find that:
- ISO-NE Transmission tariff and rates appear to be "unjust, unreasonable, unduly discriminatory or preferential, or otherwise unlawful."







## Talk to your Legislator about good solar policy

#### Consider benefits of solar as well as the costs

- Net Metering and Solar Task Force report shows every \$1 invested in solar yields \$2.20-\$2.70 in benefits
- Solar <u>benefits ALL ratepayers</u> by lowering energy supply prices, diversifies our energy portfolio, avoiding need for investment in new infrastructure, generating power more efficiently, avoiding air pollution
- Solar creates jobs, builds healthier communities and expands tax bases
- Solar programs involve NO risk to ratepayers, i.e. solar only gets paid when it works, and encourages private capital to invest in new local generation, which is badly needed



## **Good solar policy**

Retain Retail Net Metering Rates
Implement SREC III program immediately
Grandfathering existing projects
No New Charges
Eliminate net metering caps



A sustainable, stable solar market cannot survive while caps constrain growth and unpredictable policies create a stop-and-start dynamic in the market

## 100% MASSACHUSETTS

Transition to 100% wind, water, and solar (WWS) for all purposes (electricity, transportation, heating/cooling, industry)



Residential rooftop PV 3.9%



Solar PV plants 22.3%



CSP plants 0%



Onshore wind 13%



Offshore wind 55%





Commercial/govt rooftop PV 3.3%



Wave devices 1%



Geothermal 0%

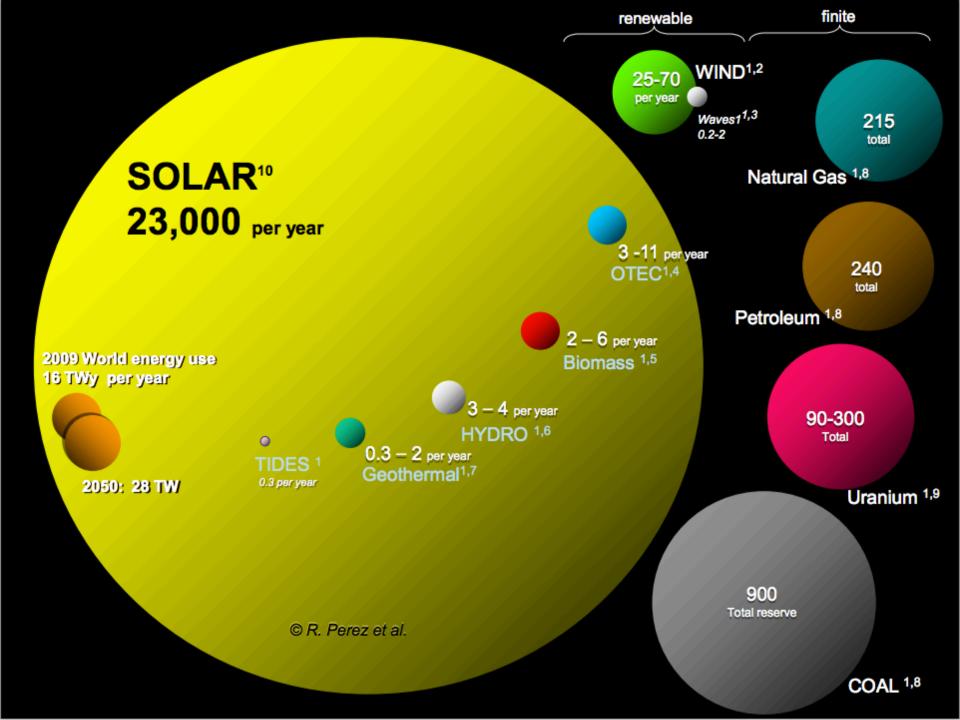


Hydroelectric 1.4%



Tidal turbines 0.1%





## **Questions?**

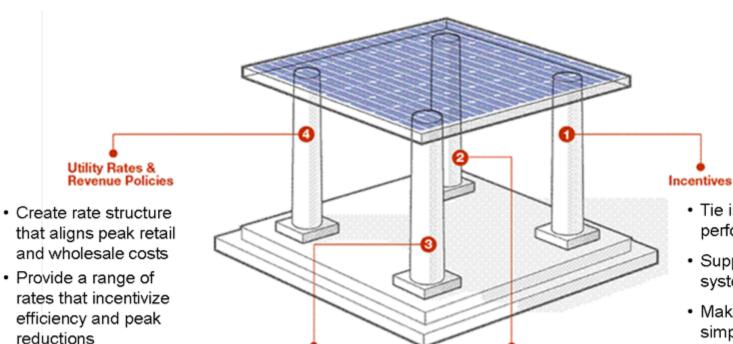








## **Four Pillars of Solar Policy**



- charges and other
  solar-penalizing fees

   Keeps fees fair and
  proportional to project
  size
  - Allow systems up to 2MW
  - Make rules transparent, uniform, detailed, and public

Interconnection

 Treat clean, on-site power the same as customer efficiency

**Net Metering** 

investments

- Allow net-metered systems up to 2MW
- Eliminate special fees

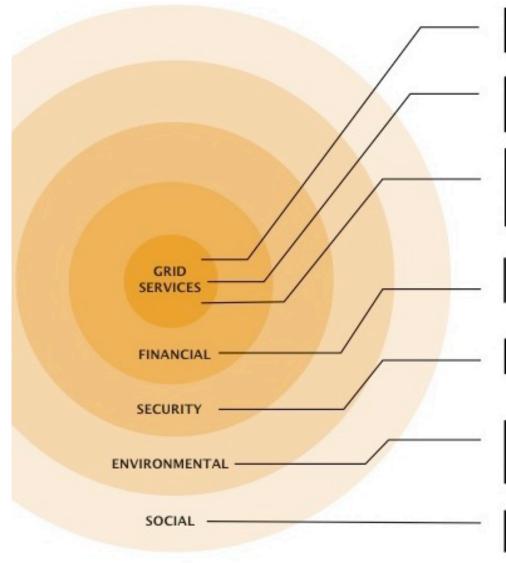


- Tie incentives to system performance
- Support a broad range of system types and sizes
- Make incentive programs simple, transparent, and easy to administer
- Recognize the environmental attributes of solar production



Remove standby

### **Seven Circles of Solar Value**



#### **ENERGY**

- energy
- energy losses

#### CAPACITY

- generation capacity
- transmission & distribution capacity
- DPV installed capacity

#### **GRID SUPPORT SERVICES**

- reactive supply & voltage control
- regulation & frequency response
- energy & generator imbalance
- synchronized & supplemental operating reserves
- . scheduling, forecasting, and system control & dispatch

#### FINANCIAL RISK

- fuel price hedge
- market price response

#### SECURITY RISK

reliability & resilience

#### ENVIRONMENTAL

- carbon emissions
- criteria air pollutants (SOx, NOx, PM10)
- water
- · land

#### SOCIAL

Economic development (jobs and tax revenues)



## Vocabulary

- 1. **Net Metering** Allows solar owners to receive compensation for solar generation. Key mechanism for encouraging development of solar.
- 2. **Net Metering Caps** Statutory limit on the amount of net metering allowed in each utility territory, based on peak demand.
- 3. **Virtual Net Metering (VNM)** Allows solar owners to share net metering credits with more than one utility account. Enables equal access to solar for everyone.
- 4. **Community Shared Solar (CSS)** Makes solar available to those that don't own a sunny rooftop. A local solar project that shares net metering credits with members.
- 5. **SREC** Solar Renewable Energy Certificate. Incentive for producing 1 MWh of solar electricity.



## Solar mini-primer

#### **Net metering**

- Compensation for every kWh of electricity delivered to grid; NOT a subsidy
- Payment in the form of a credit on a utility electricity account
- Net metering "capped" by legislature for projects over a certain size
- Accounting mechanism administered by the Department of Public Utilities

#### <u>Solar Incentive – Solar Renewable Energy Certificates (SRECs)</u>

- Incentive for delivering environmental and societal benefits
- Designed to support goal of 1600 MW; almost no capacity remaining
- 1 MWh of solar electricity equals 1 SREC. Value of SREC depends on SREC factor.
- Taxable income, if the SREC is sold to another party
- SREC II administered by the Department of Energy Resources



### Low income, municipal and community solar stalled

2% cap increase solves nothing. National Grid caps will still be in effect **after being** raised.

- 1% cap increase equals 51 MW in National Grid territory.
  - 69 MW: Public project net metering waiting list
  - 124 MW: Private project net metering waiting list



Old Colony affordable housing solar project in Boston